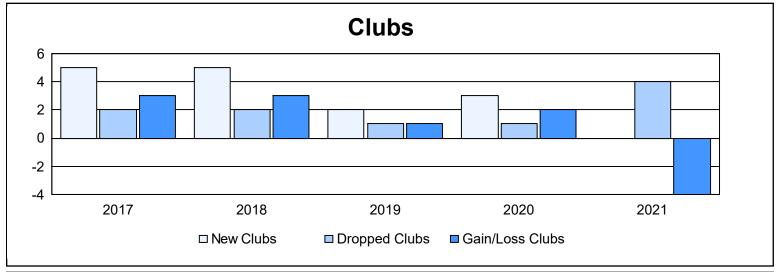
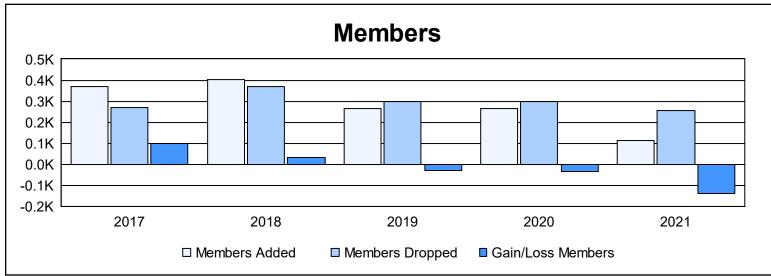
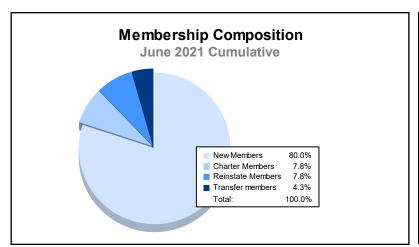
District 4 L3

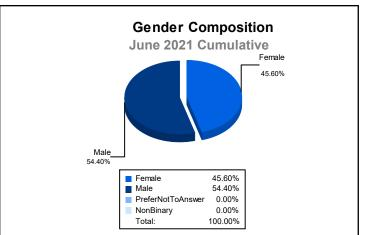
As of June 2021 Cumulative

Year	New Clubs	Dropped Clubs	Gain/ Loss Clubs	New Members	Charter Members	Reinstate Members	Transfer Members	Total Member Added	Total Members Dropped	Gain/ Loss Members
2016-2017	5	2	3	218	126	13	11	368	270	98
2017-2018	5	2	3	228	152	12	9	401	370	31
2018-2019	2	1	1	180	72	12	3	267	297	-30
2019-2020	3	1	2	178	73	10	4	265	298	-33
2020-2021	0	4	-4	92	9	9	5	115	256	-141
Average	3	2	1	179	86	11	6	283	298	-15









MBR0065 Page 2 of 2 5/10/2022 2:54:12AM